

DATA: What is it good for?

A National and Regional Overview of Data and Analytics

Craig Brammer, CEO

HealthBridge, Greater Cincinnati Health Council & the Health Collaborative



Who We Are







A neutral forum for those concerned with health and healthcare





The Three Part Aim

Better healthcare



Improving patients' experience of care within 6 domains of quality: *Safety, Effectiveness, Patient-Centeredness, Timeliness, Efficiency,* and *Equity.*

Better health



Keeping patients well so they can do what they want to do. Increasing the overall health of populations including addressing behavioral risk factors and focusing on preventive care.

Reduced costs



Lowering or controlling the cost of care per capita














Health Information Technology and Exchange as a Foundation for New Payment and Delivery Models

Greater Cincinnati Experience: Leading with National Distinction

In 2012, the community formed a one-of-a-kind partnership to accelerate and focus on the essential elements of regional health care transformation



Quality Improvement & Medical Home

ONC Beacon Community

Payment Realignment

CMS
Comprehensive
Primary Care
Initiative

Data
Collection &
Public
Reporting

RWJF Aligning Forces for Quality Health IT,
Meaningful Use
& Exchange
Services

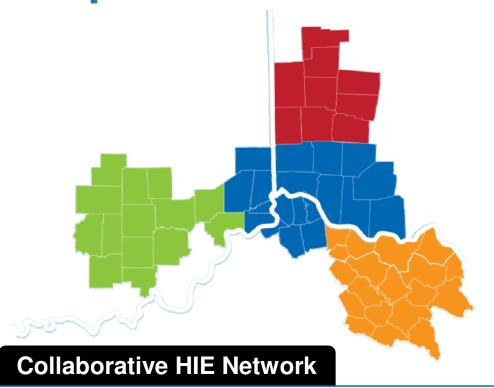
ONC Regional Extension Center

Population
Health &
Consumer
Engagement

Collective Impact on Health



HealthBridge HIE Network Size & Adoption



Total HIE Network

- 50+ Hospitals
- 9000 Doctors
- 3+ Million patients

HB provides technology infrastructure for three other HIEs

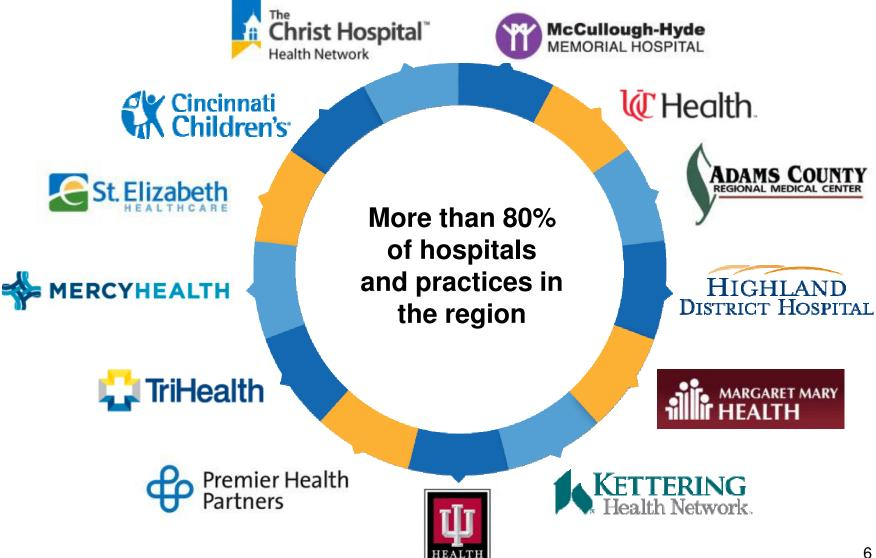




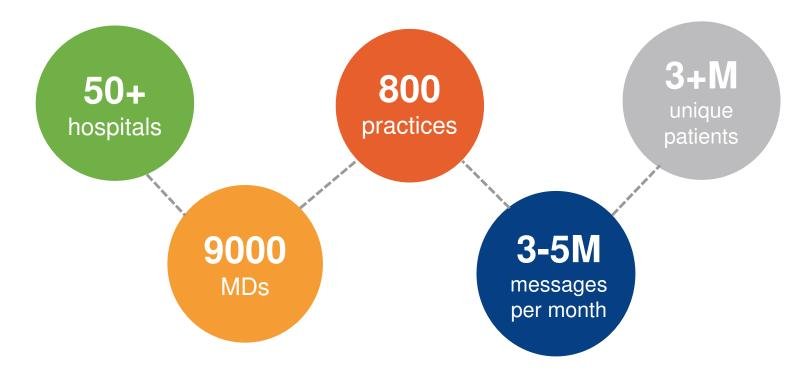




Health Systems & Hospitals



Connection Statistics



>80% of physicians & hospitals exchanging data through HealthBridge



A View of the National Landscape

Analytics as a Foundational Driver for Payment and Delivery Innovation



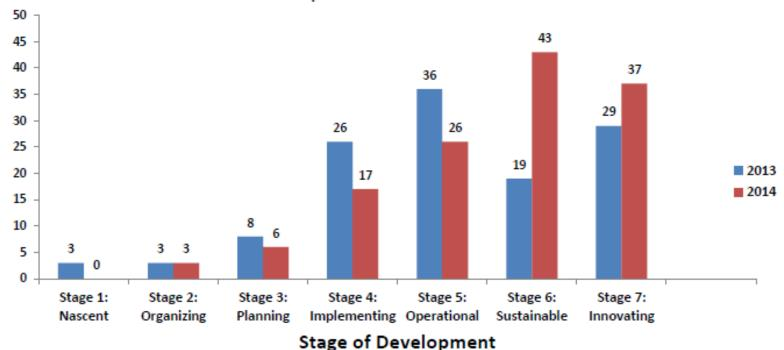


2014 Health Information Exchange Survey Results



Out of 135 respondents...

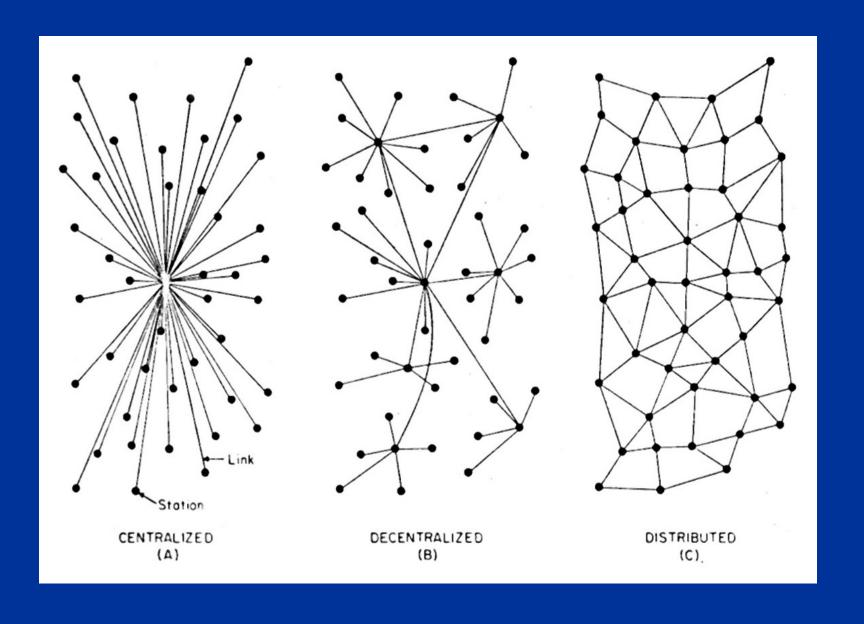
- 106 respondents reported that their organization has reached stage 5 (operating) or higher on eHI's HIE maturity scale.
 - An increase of 11 percent since 2013





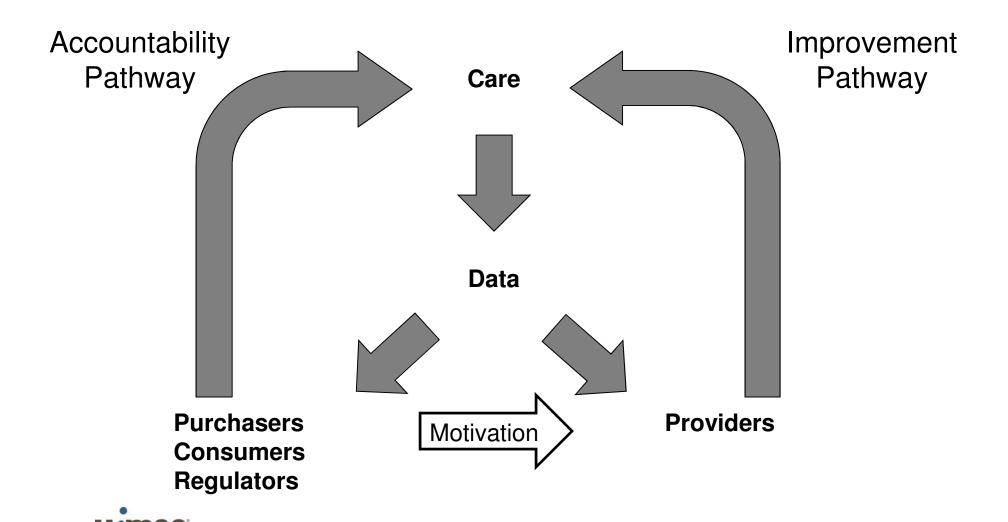


Why Private vs Public HIE is a False Choice



Data for Improvement

CENTRAL & SOUTHERN OHIO Chapter



Growth of the Health Care Analytics Industry

- Growth of EHR use is a key driver in the growth of data and analytics.
 - In 2012 healthcare data worldwide amounted to approximately 500 petabytes (one petabyte equals 1015 bytes of digital information)
 - by 2020 this amount will likely increase to 25,000 petabytes; an increase by 50 times. Source Health Affairs http://www.healthaffairs.org/events/2014 07 09 big data/media/slides.pdf
- Data analytics adoption is poised to grow from just 10 percent of organizations to more than 50 percent adoption by 2016, according to Frost and Sullivan market analysis.
- 94% of health care leaders surveyed believe that partners involved in value-based care initiatives (e.g. PCMH, ACOs) must have analytics in place to succeed.
- But, only 42% have a plan for how their analytics platform will adapt and grow over time. (Source: eHealth Initiative—CHIME Survey)



Growth of the Health Care Analytics Industry

New Venture Capital Investment in Health Care Data & Analytics Growing Rapidly

- \$196 M venture capital invested in big data and analytics the first half of 2014 alone
- Compared with \$161 M total in 2013 according to Rock Health Digital Health Report
- More than doubled since 2011



Analytics: Four Stage Model from HIMSS

- Data Acquisition involves getting relevant data elements out of source systems for transactional and operational functions such as: Clinical order entry, Medical records, Claims payment. The classic approach to data acquisition is called Extract, Transform, Load (ETL). ETL processes are typically run in batches on a periodic schedule.
- **Data Integration** involves structuring the data from multiple source systems into a unified data model that relates all data elements to one another in a meaningful way.
- Data Enhancement involves adding value to the raw clinical data through classification schemes, risk adjustment formulas, and other processes that add new data elements that are useful in analysis.
- **Information Delivery** involves presenting information to a person who will use it to make a decision and take action.



Analytics: Four Stage Model from HIMSS

Key pieces of a classic IT infrastructure for analytics include:

- High-speed networks
- Computation servers
- Storage platforms
- ETL Tools
- Database engines

- Data Modeling tools
- Statistical packages
- Data Visualization Tools
- Reporting and Dashboard tools



Lessons from the Field of Analytics

- Acquire the "right" data for the project, even if difficult develop a "weighted data wish list"; budget resources for acquiring both highimpact data sources as well as easy-to-acquire sources
- Ensure that initial pilots have wide applicability need results to apply elsewhere in the organization or community
- Know data's provenance (where it came from) and lineage (what's been done to it) – without this knowledge, data patterns and anomalies may be misleading.
- Don't start with an IT solution; introduce a problem to be solved make sure subject matter experts are involved in design and have direct access to the data

Source: Health Affairs, Steven Escaravage and Joachim Roski



A View of Regional Analytics Efforts



HIE Evolution

"The goal is to turn data into information, and information into insight."

- Carly Fiorina

Data Repository

Message Delivery

Connectivity

Data-Driven Decision Making

HealthBridge's Analytics & BI Efforts

What We are Building

- CPC Data Aggregator
- CHT Regional Data Collaborative and Innovation Pilot Program
- Readmissions Database

How We Use Data for Innovation & Insight Today

- Master Patient Index Analysis
- HB FD/IP Alerts



HealthBridge HIE System

Who We Get Data From

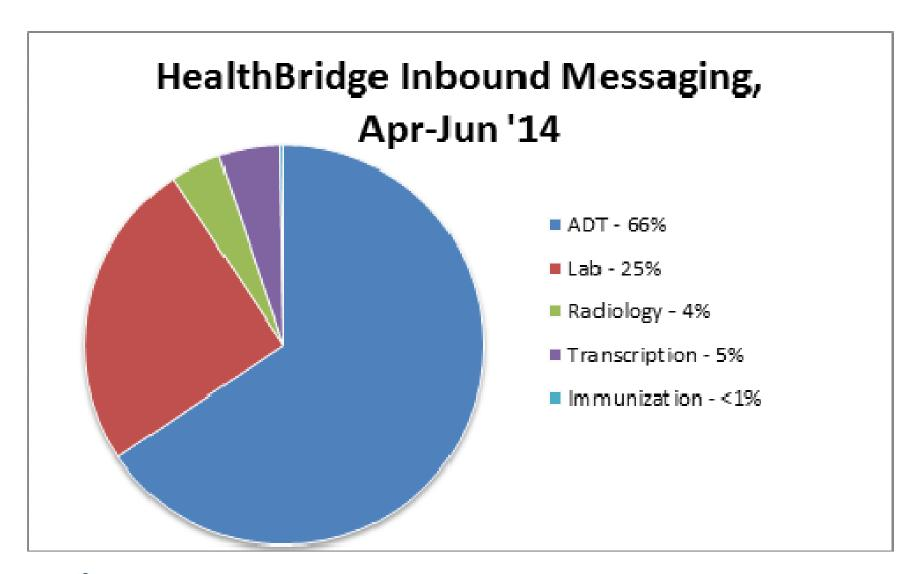
How We Handle Data
Core HIE Technologies

Who We Send Data To



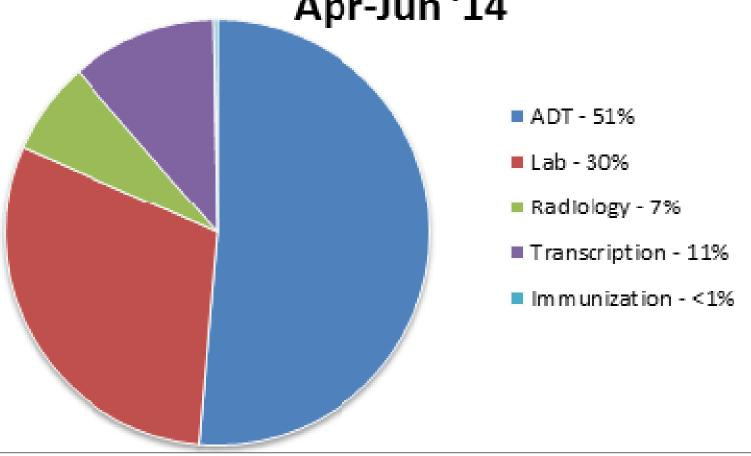






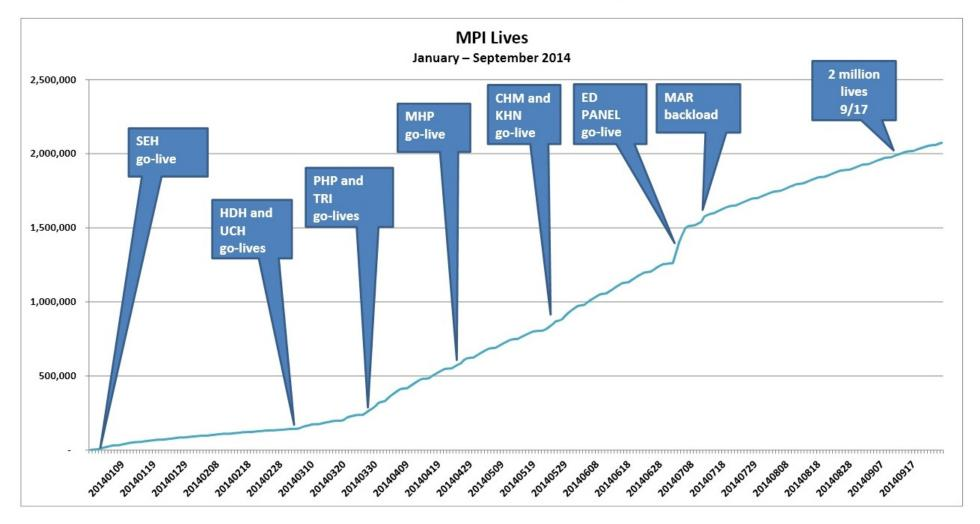


HealthBridge Outbound Messaging, Apr-Jun '14

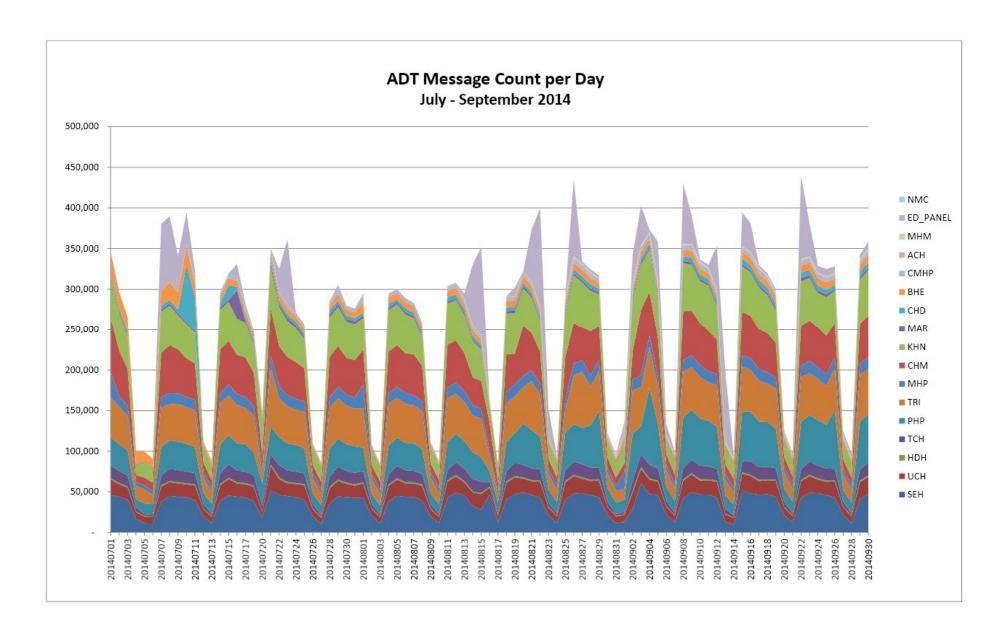


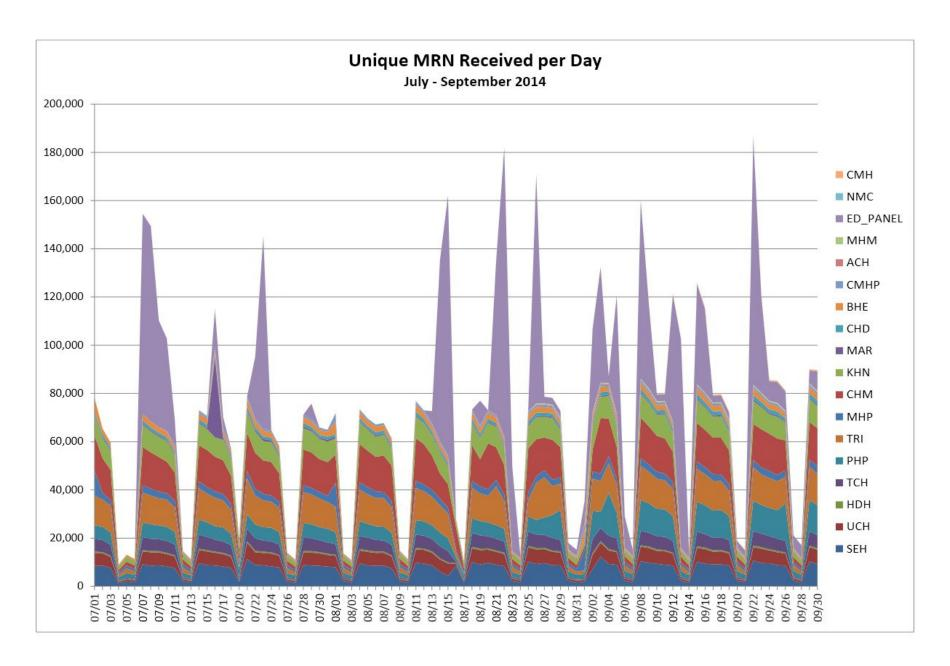


Master Patient Index Analysis

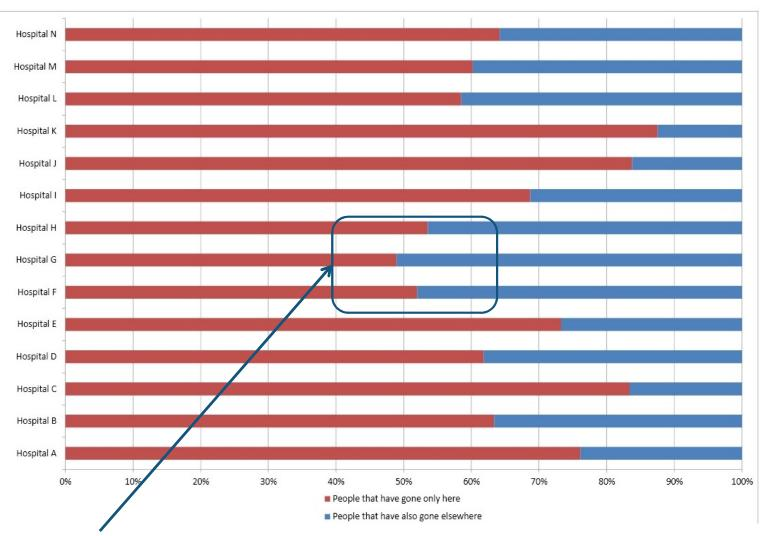








750K of 2.3M Use Multiple Health Systems (32% of patients in the region)

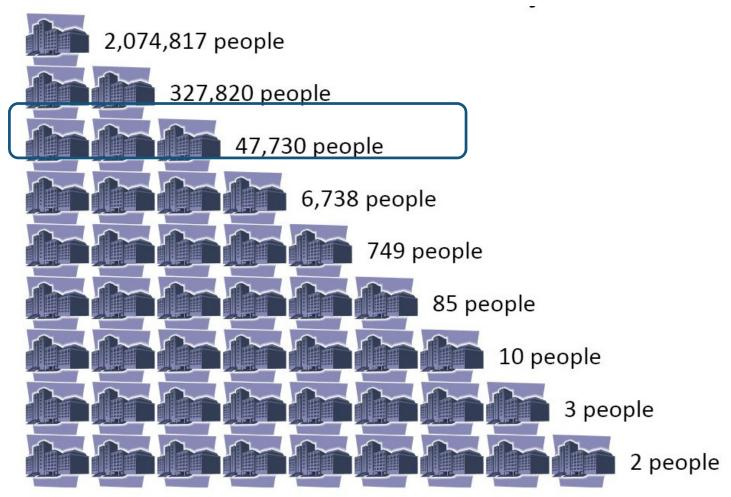


Nearly 50% of these hospitals' patients also go somewhere else.

Source: HB MPI Analysis, Jan – Sept 2014

Utilization Analysis of HealthBridge MPI:

Nearly 50,000 Patients Went to 3 or More <u>DIFFERENT</u> Health Systems for Care





Addressing Unnecessary ED Visits:

A care coordination issue, particularly for chronically ill patients

- PCPs get little information about patient ED visits
- Unknown how many patients use ED for non-urgent illnesses
- Many follow up appointments after ED visit involve "data gathering"
- Processes for ED follow up inconsistent risk for further ED use and hospitalizations
- Few off-the-shelf improvement tools and processes for ED visits



ED/IP Alerting – Overall Process







Physicians Practices & Clinics



Health Systems



Post Acute & Social Services





Interface Engine



Patient Matching



Sources For ADT Messages



Hospitals & Other HIEs



ED Alert Engine

Filtering Options:

- Inpatient Admissions
- ED Admissions
- Discharges

Timing Options:

- Daily
- Real-Time
- Q2H



ED/Admission Alert

Delivery Features:

- Single Recipien
- Multiple Recipient
- Delegation (group

 Ability to route patients specific to their assigned care provider

Alert System by the Numbers

- Alerts System participating organizations include:
 - 21 hospitals
 - 87 primary care practices
 - 200+ Adult PCPs
 - 300+ Pediatricians
 - 35,000 patients with Diabetes
 - 30,000 patients with Pediatric Asthma
 - Visiting Nurses Association and Council on Aging
 - HealthLinc HIE network in Bloomington, IN
 - 7,000 10,000 alerts sent per month currently



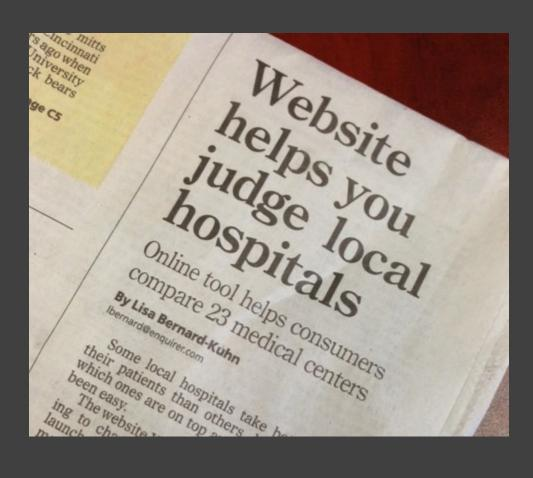
Innovation Success: Alerts Story

- 5 yr old girl had visited the ED 5X in the previous year for uncontrolled asthma
- Alert notified practice that this patient was in crisis
- Medical Home followed up immediately
- Parent alerted to same day, open access scheduling – no need for the ED visit
- Great continued follow up and monitoring have kept her healthy





Your Health Matters





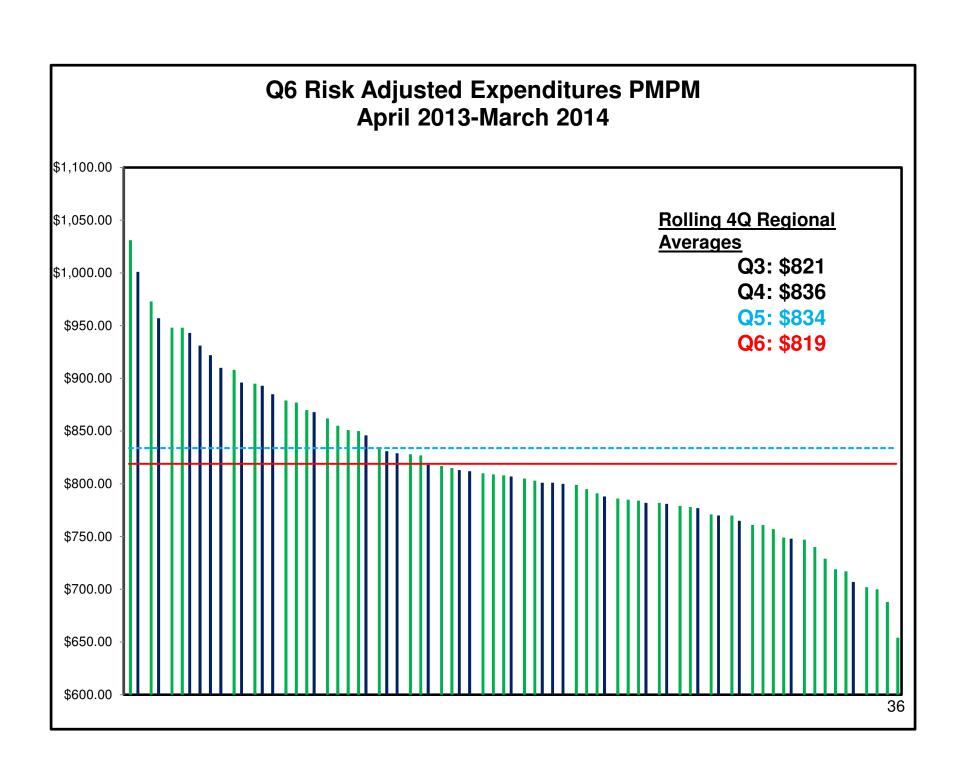
wrHealthMatters	COMPARE RATINGS	RESOURCE LIBRARY NEWS & UPDATES	ABOUT US	CONTACT US	<
Cardiovascular Health Overall Score (Greater Cincinnati Regional Average = 30%)					
Mercy Health Physicians - Blue Ash Family Medicine 9403 Kenwood Road Suite C 208 Cincinnati, OH 45236 this is a PCMH	56%	Show scores for each goal			share f S 8
TriHealth Physician Partners - Health First - Loveland 10675A Loveland-Madeira Road Loveland, OH 45140 Susan Fremont, Jodi Harvey (3) more	53%	Hide scores for each goal			
Blood Pressure % of doctor's patients with blood pressure less than 140/90	92%				
Bad Cholesterol % of doctor's patients with LDL levels less than 100 mg/dl	78%				
Tobacco-free % of doctor's patients who are tobacco-free	72%				
Daily Aspirin Use % of doctor's patients who take a daily asprin as recommended	92%				
PriMed Physicians Springboro Family Practice 243 West Central Avenue Dena Mason-Zied, James Slaughenhaupt II	35%	Shows cover for each real			

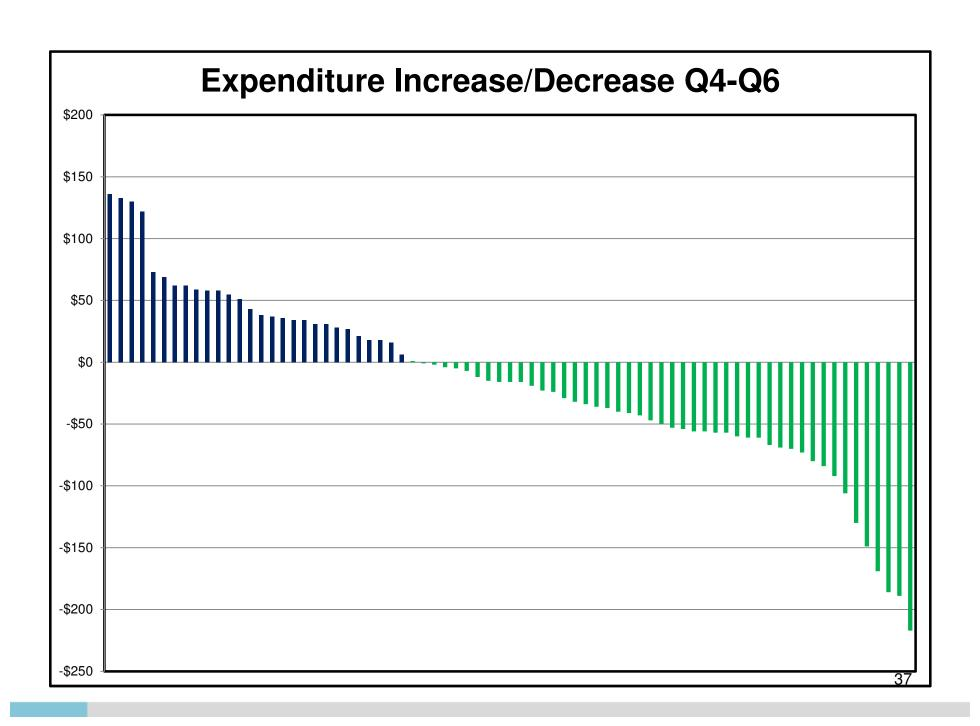


Payment Realignment



- 75 practices and261 providers
- Multi- payer: 9 health plans + Medicare
- 300,000 estimated commercial,
 Medicaid and
 Medicare enrollees





Shared Community Agenda



Community Support

Collective Impact on Health has tremendous support from the community.

UNITED WAY

The United Way has entrusted the Health Collaborative to lead it's Bold Goals for Health.



HOSPITAL SYSTEMS

Hospitals and foundations contributing over \$650,000/year x 2-years.





INTERACT FOR HEALTH

Interact for Health is a major supporter.

INTERACT FOR HEALTH

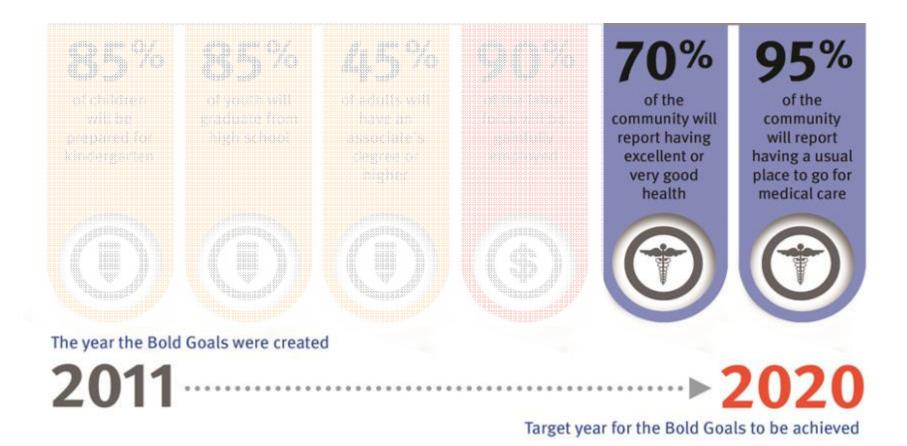


Employers

Health Plans and the business community.

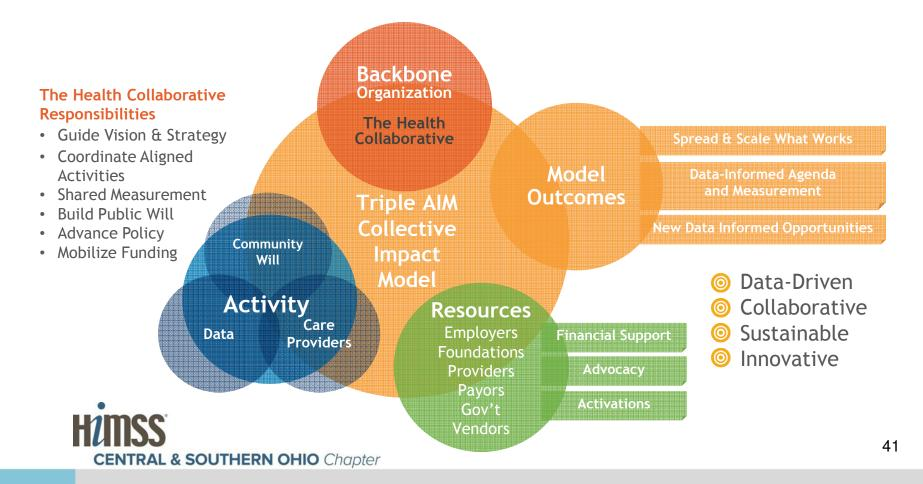


Bold Goals for our Region



Impacting Change with Better Aim

Create an informed community-wide shared agenda for better health, better health care, and lower costs.





A point of view can be a dangerous luxury when substituted for insight and understanding.